

# **Ethernet Service Interface Module (SIM)**

# Gigabit Ethernet Testing for the HST-3000



- Single, compact module for testing next-generation carrier Ethernet
- Automated SAMComplete/ITU-T Y.1564 test accurately measures KPIs for structured voice, video, and data
- Flexible to support packet-based networks and optional legacy TDM testing
- Supports Gigabit or 100 Mbps optical as well as 10/100 Mbps twisted-pair Ethernet
- Offers fiber inspection and optical power meter to certify fiber connections and performance
- Speeds service delivery and ensures that all voice, video, and data services meet required bandwidth and performance requirements

#### **Key Features**

- Electrical and optical Ethernet testing in a single module
- SAMComplete provides Y.1564 service-activation testing methodology
- Layer 2, 3, and 4 traffic generation up to interface line rate
- Automated RFC 2544 tests at Layers 2 to 4 (Eth/IP/TCP/UDP)
- Supports Ethernet OAM, PBB/PBT, MPLS, VLAN, and Q-in-Q
- Options for VoIP and IP video/Microsoft TV testing
- Dual-port 'Thru mode' configuration enables live traffic analysis
- Optional USB-mounted P5000i offers unique pass/fail fiber inspection

The JDSU HST-3000 platform just got even better. Equipped with the Ethernet Service Interface Module (SIM) along with SAMComplete testing, fully compliant with ITU-T Y.1564, and fiber inspection and optical power measurement capability, the HST-3000 accelerates carrier Ethernet service provisioning and mean-time-to repair.

Accurately and simultaneously delivering IP video, voice, and data traffic over a structured Ethernet transport requires more than just a single Layer 2 or 3 pipe test. The HST-3000 puts the power of multi-layer access network and carrier Ethernet service provisioning and troubleshooting in the palm of your hand. With SAMComplete service activation testing, fully compliant with ITU-T Y.1564, the HST-3000 emulates traffic simultaneously carrying IP video, voice, and data content to accurately validate structured Ethernet service-level agreements (SLAs). SAMComplete guides users through simple test setup and operation with easy-to-interpret results that can be saved using an innovative user interface. The HST-3000's flexibility performs across various network infrastructures and tunneling technologies (VLAN, MAC-in-MAC, and MPLS) that provide common quality of service (QoS), traffic engineering, redundancy, and scalability across the service infrastructure.

For carrier Ethernet services deployed over optical fiber, up to 90 percent of performance faults are traceable to dirty or damaged fiber interfaces. The JDSU P5000i, the world's most versatile and reliable analysis microscope, mounts to the HST-3000 USB interface for unique, objective pass/fail fiber inspection that removes subjective guesswork. The included FiberChekPRO $^{\text{m}}$  software certifies fiber end-face quality to industry standards (including IEC 61300-3-35) or customer specifications.

### **Carrier Ethernet Installation Testing**

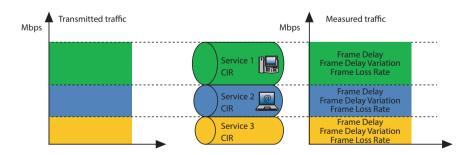
#### ITU-T Y.1564 SAMComplete™ Service-Activation Testing

SamComplete is an easy-to-use tool to quickly and easily measure service-level agreement (SLA) performance according to ITU-T Y.1564 service-activation methodology. The feature suite, available on HST-3000s with the multiple streams option, validates user-defined SLAs by first testing each service independently during service configuration test. If the service configuration test passes, all streams are tested simultaneously during the service-performance test. SAMComplete provides pass/fail results for key performance indicators (KPIs) including committed information rate (CIR), extended information rate (EIR), frame delay (FD), frame-delay variation (FDV) and frame-loss rate (FLR) independently for up to eight simultaneous services.

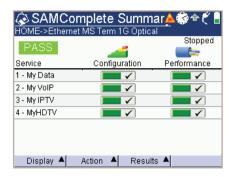


Service configuration test (ramp test) validates each service/stream

SAMComplete employed in the HST-3000, as well as in the JDSU T-BERD\*/MTS-5800, -6000, -8000, and QT-600 offers the unique time-saving capability to stop the service configuration test in the event of a failure, saving technicians valuable time.

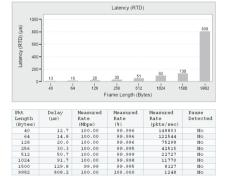


Service-performance test (multistream) tests all streams simultaneously



HST-3000 SAMComplete test summary

#### Latency (RTD) Test Results:



RFC 2544 latency/round-trip delay (RTD) test results report

#### **Enhanced RFC 2544 Testing**

The HST-3000 delivers all the carrier Ethernet testing needed to qualify Ethernet-based transport networks. In addition to supporting Ethernet CIR, FD, FLR, and back-to-back burst testing required in the de facto industry standard RFC 2544, the HST-3000 also tests packet jitter or FDV to ensure circuit readiness for transporting time-sensitive services such as Internet TV (IPTV) and voice over IP (VoIP). JDSU-enhanced RFC testing measures CIR, FD, and FV concurrently to reduce test times by more than 60 percent and delivers a zeroing-in algorithm to more quickly establish maximum throughput on an Ethernet virtual circuit (EVC). Using a pair of test sets and asymmetric RFC testing, users can validate EVCs with different upstream and downstream CIRs or they can test sequentially in both directions to ensure any connection type meets the KPIs.

#### **SLA Verification with Multiple Traffic Streams**

Many service providers now realize the value of testing more than just a single Ethernet stream to the customer when providing multiple services over the same Ethernet transport. It is extremely critical to test different classes of service (CoSs) to offer customers tiered services or to prioritize traffic and effectively manage triple-play networks. These deployments lead to new challenges where latency and loss may not affect regular traffic, but higher-priority traffic fails to meet its required SLA.

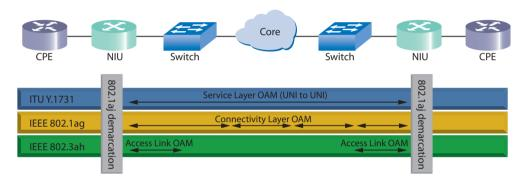
To ensure that delivery meets SLA requirements for structured voice, video, and data services, technicians can use the multiple streams option to measure Layer 2, 3, and 4 performance and oversubscribe the network elements to determine if the various SLAs are met. Technicians can generate up to eight simultaneous traffic streams, with differing encapsulation and priority schemes, locate performance bottlenecks and accurately establish SLA guidelines.

#### PBB-TE/PBT

Provider backbone bridging with traffic engineering/transport (PBB-TE/PBT) offers an enhancement to Ethernet (IEEE 802.1ah/802.1Qay) that was developed to meet the scalability requirements of metro/aggregation networks. By adding a backbone tag (B-TAG), operators can aggregate and maintain large numbers of links and services. The HST-3000 PBB/PBB-TE test suite lets users terminate or monitor a PBB/PBB-TE trunk or generate and analyze traffic with backbone MAC/VLAN ID (B-MAC/B-VID) and service ID (I-SID).

#### **Ethernet OAM**

Ethernet operation, administration, and maintenance (OAM) gives service providers a critical tool for troubleshooting carrier Ethernet services. The HST-3000 Ethernet service-layer OAM test suite lets customers monitor the status of a link, automatically identify open links, and generate loopback and linktrace messages for path verification and discovery. The test suite complies with ITU Y.1731/IEEE 802.1ag Connectivity Check (CCM/ETH-CC), Loopback (LBM/ETH-LB), and Linktrace (LTM/ETH-LT) messages. With Link Layer OAM (IEEE 802.3ah Ethernet First Mile), users can discover peer devices, monitor alarms, and provide link-level loopback capability.



**Ethernet OAM testing** 



VoIP call analysis

#### **VoIP Testing**

Successful VoIP service turn-up and troubleshooting requires proving connectivity to the signaling gateway, feature availability, and call quality. The HST-3000 can emulate an IP phone and place and receive VoIP calls via a huge range of VoIP signal gateways, including Cisco SCCP (Skinny), session initiation protocol (SIP), media gateway control protocol (MGCP), MEGACO, H.323, and Nortel Unified Networks IP Stimulus (UNIStim). The HST-3000 provides an objective packet-based measurement of VoIP provisioning by placing actual VoIP calls and measuring call quality of out-of-sequence packets by analyzing delay, jitter, and packet loss. The HST-3000 measures call quality based on Telchemy's patented single-ended live-call method of assessing subjective voice quality in terms of both mean opinion score (MOS) and R-factor in real time. The HST-3000 then compares objective and subjective measurements to accurately verify acceptable VoIP call quality. The HST-3000's unique VoIP inspector mode automatically detects network configurations/customer premises equipment (CPE) configurations/signaling type and attributes, to rapidly reduce configuration time. For unsupported gateway signaling, such as over a satellite link, the HST-3000's convenient "autoanswer" mode automatically answers and provides the required KPIs for analysis.

<b> \$\times \text{Video 1 QoS}</b> HOME->ETHERNET->VIDEO  1				
	Current	Max	Score	Hist.
PCR Jitter RTP Lost Err. Ind. Overall:	0.00% NA Pas	NA	Pass	Pass Pass NA
Latency Leave Lat.	0ms 0ms	NA NA   Result		Pass

IP video QoS analysis



Fiber inspection with a USB-mounted P5000i Digital Analysis Microscope



Optical power measurement with the MP-60

#### **IP Video Testing**

IP-based video services are helping traditional telecommunications service providers grow revenues by offering new and differentiated services. However, delivering good quality of experience (QoE) cost-effectively is complex and demanding. The HST-3000 can help accomplish this task with a suite of video test options that can be fined-tuned to the needs of various networks and field crews. It supports both video on demand (VoD) and broadcast service analysis, new service installation and troubleshooting, root-cause analysis that quickly separates source issues from distribution network ones, and matches specific quality of service (QoS) metrics to thresholds tuned to a given network design. These advanced test suites include: true CoS testing that analyzes mixed voice, data, and video traffic in the access network; MOS analysis with detailed audio, video, and a combined audio-visual (AV) view; and detailed packet analysis supporting error correction mechanisms operating at the packet level using Pro-MPEG Forum or Microsoft MediaRoom techniques, as well as packet-loss distribution analysis. The MediaRoom analysis further analyzes R-UDP error-recovery mechanisms as well as instant channel change (ICC) actions. The HST's copper, DSL, and Ethernet test interfaces and operating modes, including terminate, monitor, and through, coupled with the advanced test suites simplifies multilayer analysis, expanding possible depths for problem-solving and root-cause analysis. Simple pass/fail indicators for critical KPIs make the HST easy to use.

### **Fiber Testing**

#### Fiber Inspection with the P5000i Digital Analysis Microscope

For years, the JDSU HST-3000 Handheld Services Tester has been the one instrument technicians have trusted for everything from copper testing to service verification. Yet today's carrier Ethernet networks also require fiber inspection to assure error-free performance given that the primary cause for poor performance in optical networks is contaminated fiber connectors. Adding the JDSU P5000i Digital Fiber Inspection probe to the HST-3000 gives technicians an essential tool that bridges the gap between copper and fiber testing as they expand into verifying Carrier Ethernet networks or various fiber (FTTx) connections terminated in a fiber-fed digital subscriber line access multiplexer (DSLAM). The USB-mounted P5000i with FiberChekPRO™ provides unique, reliable pass/fail analysis to quickly and easily certify that every connection in the network is optimized for a lifetime of performance.

#### Miniature USB 2.0 Power Meters with FiberChek2™ Integration

The miniature JDSU MP-Series Power Meter measures optical power via a USB 2.0 connected to the HST-3000. This unique device enables digital processing of optical power measurements and integrates directly with JDSU FiberChek2 software, the industry-leading automated fiber inspection and analysis program. The HST-3000 supports two MP power meter models: the MP-60 for 850, 1300, 1310, 1490, and 1550 nm connections, and the MP-80 for 980, 1310, 1480, and 1550 nm connections. The size, functionality, and ease-of-use of these tools make them extremely useful and practical for testing optical power levels.



#### **Specifications**

Physical			
Size (h x w x d)	241 x 114 x 70 mm (9.5 x 4.5 x 2.75 in)		
Weight (with battery)	1.23 kg (2.7 lb)		
Operating temperature	-5.5 to 50°C (22 to 122°F)		
Storage temperat	ure -40 to 65.5°C (-40 to 150°F)		
Battery life	10 hrs. typical usage		
Charging time	7 hrs. from full discharge to full charge		
Operating humidity	10 to 80% relative humidity		
Storage humidity	10 to 95% relative humidity		
Display 3	.8" diagonal, 1/4 VGA, Color Active Matrix		
with backlight (readable in direct sunlight)			
Test Interfaces			
Optical Ethernet	:/IP		
100/1000 Mbps Dual SFP ports			
Electrical Ethernet/IP			
10/100/1000 Mbps Dual RJ45 ports			
Test Modes			
Terminate			
Monitor/Thru (bidirectional monitor)			
Ethernet (Layer 2)			

MAC-in-MAC Filters

**Duplex modes** Full, half Flow control Supported Constant, ramp, bursty Traffic generation Payload ATP, BERT 64-1526 bytes, user-defined, Frame length undersized, jumbo, random MAC addressing Configurable source and destination MAC addresses Frame format 802.3 or DIX ARP mode Enable, disable **VLAN** settings ID, priority TPID, customer VLAN ID, QinQ settings customer VLAN priority, service provider VLAN ID, service provider priority, and service provider, DEI bits MPLS settings Label, priority, TTL, MPLS Ethertype (Unicast or Multicast), # MPLS Labels (1 or 2) J-Proof (Layer 2 Transparency Settings) Frames 1 through 20 Protocol STP, RSTP, MSTP, LLDP, GMRP, GVRP, CDP, VTP or user-defined **Number of Frames Transmitted** 1 to 100 MAC-in-MAC Settings Backbone Source MAC Address Type, Backbone Destination Address, Backbone Tag, VLAN ID, Priority, DEI Bit, I-Tag, I-Tag Priority, I-Tag DEI Bit, I-Tag UCA Bit, I-Tag Service ID

> B-Tag VLAN ID, B-Tag DEI Bit, I-Tag Priority, I-Tag DEI Bit, I-Tag UCA Bit, I-Tag Service ID, Customer Frame Filter

#### **Ethernet OAM Settings**

OAM Type 802.1.ag/Y.1731 Service Layer OAM Continuity Check Messages (CCM) Loss of Continuity Threshold, CCM Rate, CCM Type, MEG ID, Peer MEG End ID, MD Level, Peer MEG End ID Service Layer OAM Alarm Indication Signal (AIS) MD Level, AIS Rate Service Layer OAM Loopback Message (PING) MD Level, LBM Type Service Layer OAM LTM/LTR (Trace route) MD Level Link Layer OAM Local Config Active/passive, Vendor OUI, Vendor-specific info., Max PDU size, Link Events, Remote Loopback, Variable Retrieval Link Layer OAM Defects Link Fault, Dying Gasp, Critical Event Link Layer OAM Events Symbol Period Window, Symbol Period Threshold, Frame Window, Frame Threshold, Frame Period Window, Frame Period Threshold, Frame Second Summary Window, Frame Second Summary Threshold Bit error testing patterns PRBS (223<sup>-1</sup>, 231<sup>-1</sup>, and inverted selections), all Ones, all Zeros, user-defined Framed pattern test per NCITS TR-25:1999 CRPAT, CJPAT, CSPAT Traffic filtering MAC source address, MAC destination address, Frame type/length, VLAN ID, VLAN Priority, SVLAN ID, SVLAN Priority, MPLS Label, MPLS Priority

#### IP Version 4 (Laver 3) Specifications

ii version 4 (Layer 3/ Specimentions			
Traffic generation	Constant, ramp, bursty		
Data mode (electrical only)	IPoE, PPPoE		
IP addressing	Configurable source and		
	destination IP addresses, TOS/DSCP		
Traffic filtering	Source IP address,		
	destination IP address,		
	TOS/DSCP, VLAN ID,		
	VLAN Priority, SVLAN ID,		
SVLAI	N Priority, MPLS Label, MPLS Priority		

## IP Version 6 (Layer 3)

Traffic generation	Constant, ramp, bursty
IP addressing	Stateless autoconfiguration,
	Stateful autoconfiguration, Manual
Traffic filtering	Source IP address,
	Source prefix, Destination IP,
	Destination Prefix Traffic Class Type,
	VLAN ID, VLAN Priority,
	SVLAN ID, SVLAN Priority

#### TCP/UDP (Layer 4)

Traffic mode

Port addressing	Source, Destination
Multiple Streams	
Number of streams	8
Stream modes	Layer 2, Layer 3, Layer 4
Encapsulations	VLAN ID, VLAN Priority,
	SVLAN ID, SVLAN Priority

TCP. UDP

#### SAMComplete (ITU-TY.1564)

Test modes	Disable, symmetric
Layers	2,3
Streams	Eight
Loop type	Broadcast, Unicast
Frame formats	DIX, 802.11
Service type	Data, voice, HDTV, SDTV
Length types	Frame, packet
Frame lengths	64, 128, 256, 512, 1024, 1280, 1580,
	random, user-defined
Packet lengths	40, 64, 128, 256, 512, 1024, 1500,
	random, user-defined
Encapsulation	None, VLAN, QinQ
Thresholds	CIR, EIR, policing, FL, M value, FD, and FDV
RFC 2544	

	, , , , , , , , , , , , , , , , , , , ,
RFC 2544	
Test modes	Disable, symmetric, asymmetric upstream,
	$asymmetric\ downstream,\ asymmetric\ combined$
Layers	2, 3, and 4
Length type	Frame, packet
Frame lengths	64, 128, 256, 512, 1024, 1280,
	1518, 9600, user-defined, disable
Packet lengths	40, 64, 128, 256, 512, 1024,
	1500, 9582, user-defined, disable
Test selections	Throughput, latency (RTD),
	packet jitter, system recovery,
	frame loss, back-to-back frames,
	maximum bandwidth
Frame lengths	64, 128, 256, 512, 1024, 1280,
	1518, 9600, user-defined, disable

#### **Cable Testing**

<b>Optical</b>	Power measurement, SFP Vendor Name
CAT V cable	Link speed, link status,
	crossover/straight,
	distance to fault, pin mapping,
	pair length, polarity, skew
Power over Ethernet	Indicates if the power supply
	responds to Class 1 power requests

#### **Ordering Information**

# Base units Part Number Description HST3000-NG HST-3000 Mainframe without Copper (Color) HST3000C-NG HST-3000 Copper Mainframe (Color)

#### Available SIMS (Modules) HST3000-4WLL 4-wire Local Loop HST3000-AR2A ADSL1/2/2+ (ATU-R, Annex A) HST3000-AR2B ADSL1/2/2+ (ATU-R, Annex B) HST3000-BLK Blank ETSI (Euro) ISDN BRA HST3000-BRA ISDN BRI HST3000-BRI HST3000-CAR2A ADSL1/2/2+ with Copper (ATU-R, Annex A) Copper, ADSL2+TI (ATU-R, Annex A) HST3000-CAR2A-TI HST3000-CAR2B-TI Copper, ADSL2+ TI (ATU-R, Annex B) HST3000-CSH4 Copper, 4-wire G.SHDSL (STU-R/C, Annex A/B) HST3000-CT1 T1 and Copper Dual T/R/G Interface to Copper Test SIM HST-3000-CU Copper only SIM, CE Marked HST3000-CUCE Datacom HST3000-DC HST3000-E1 E1 HST3000-E1-DC E1/Datacom HST3000-ETH 10/100/1000 Ethernet G.SHDSL HST3000-GSH HST3000-T1 Dual Tx/Rx Bantam T1 Interface and T1 HST3000-T3 Dual Tx/Rx Bantam T1 Interface, and Dual Rx/ Single Tx BNC DS3 Interface/and DS3 HST3000-WB2 Wideband 2 (up to 30 MHz) Copper Test

Software Option	ons
HST3000-802.11	802.11 Wireless
HST3000-BLUETOOTH	Bluetooth Wireless
HST3000-COS	Class of Service
HST3000-DSL2	ADSL2 and ADSL2+
HST3000-FR	Frame Relay
HST3000-FTP	FTP
HST3000-IPV6	IPv6
HST3000-MPLS	MPLS
HST3000-MSTR	Multiple Streams
HST3000-MSTV	Microsoft IPTV Video Analysis
HST3000-OPTETH	Optical Ethernet
HST3000-PCMSIG	Signaling (PCM)
HST3000-PCMTIMS	TIMS (PCM)
HST3000-PRI	ISDN PRI (NC Standard)
HST3000-PS	Pulse Shape
HST3000-REMOP	Remote Operation
HST3000-RFL	RFL
HST3000-SCRIPT	Scripted Test
HST3000-SPE	Spectral Noise
HST3000-ST	Basic Rate ISDN S/T (ANSI)
HST3000-T1DDS	DDS-T1
HST3000-TCPUDP	TCP/UDP
HST3000-TDR	TDR
HST3000-TxIMP	Transmission Impairments
HST3000-UNISTIM	VoIP Signaling Call Controls for UNISTIM
HST3000-VT100	VT100 Emulation
HST3000-WBTONES	WBTIMS

HST3000S-H.323	H.323 VoIP Signaling
HST3000S-IP	Advanced IP Suite—
	PING and Through Mode Support
HST3000S-IP-Video	o IP Video Analysis
HST3000S-MGCP	SCCP MGCP VoIP Signaling
HST3000S-MOS	VoIP Mean Opinion Score
HST3000S-SCCP	SCCP VoIP Signaling
HST3000S-SIP	SIP VoIP Signaling
HST3000S-VMOS	Video MOS Analysis
HST3000S-VOIP	VoIP Software Analysis
HST3000S-WEB	Web Browser
FIT-SD103-C	Kit: P5000i, MP-60, FiberChekPRO software,
	case, tips, adapters, and cleaning materials
FIT-SD103	Kit: P5000i, MP-60, FiberChekPRO software,
	case, tips, and adapters
FBP-SD101	Kit: P5000i Digital Analysis Microscope,
	FiberChekPRO software, case, and 4 tips
MP-60	USB Optical Power Meter
	(850, 1300, 1310, 1490, and 1550 nm)
MP-80	USB Optical Power Meter
	(980, 1310, 1480, and 1550 nm)



# **Test & Measurement Regional Sales**

NORTH AMERICA	LATIN AMERICA	ASIA PACIFIC	EMEA	WEBSITE: www.jdsu.com/test
TEL: 1 855 ASK-JDSU	TEL: +1 954 688 5660	TEL: +852 2892 0990	TEL: +49 7121 86 2222	,
1 855 275-5378	FAX: +1 954 345 4668	FAX: +852 2892 0770	FAX: +49 7121 86 1222	